District Feeder Options

The following provides some narration on the creation of the Feeders:

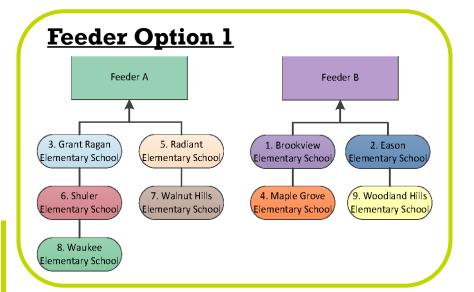
All Feeder options meet the 1st Boundary Criteria of a Complete Feeder (K-5,6-7,8-9,10-12)

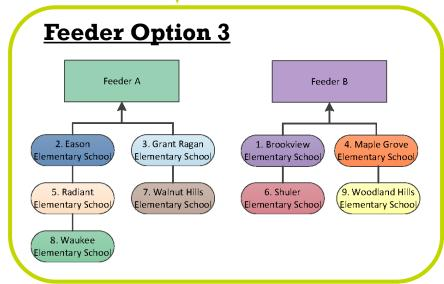
- □ **Option 1** Feeder maintains the current feeder concept which minimizes the number of students impacted, does not improve the demographic balance of the district, is more of North/South split, and would plan for a feeder change when ES 10 comes online in 2022/23
- Option 2 Feeder changes the current feeder by moving Shuler and Walnut Hills to Feeder B and Woodland Hills to Feeder A, to better balance demographics, but it does impact many more students and puts the 6-7 and 8-9 capacity pressure on Feeder B, as well as creating a large geographic area for secondary boundary for Feeder A
- Option 3 Feeder changes the current feeder by moving Shuler to Feeder B and Eason to Feeder A, to have a better balanced demographics than Option 1

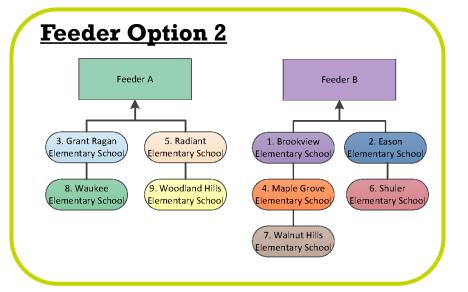
Talking Points:

- Which Feeder Option makes the most sense?
- ☐ How does the physical secondary building assignment impact which feeder could be selected?
- Which Feeder Option best supports the Guiding Principles and Boundary Criteria?

Feeder Options Diagram







| School | Current | Option 1 | Option 2 | Option 3 |
|------------------------------|----------|----------|----------|----------|
| 1. Brookview Elementary | Feeder B | Feeder B | Feeder B | Feeder B |
| 2. Eason Elementary | Feeder B | Feeder B | Feeder B | Feeder A |
| 3. Grant Ragan Elementary | Feeder A | Feeder A | Feeder A | Feeder A |
| 4. Maple Grove Elementary | Feeder B | Feeder B | Feeder B | Feeder B |
| 5. Radiant Elementary | | Feeder A | Feeder A | Feeder A |
| 6. Shuler Elementary | Feeder A | Feeder A | Feeder B | Feeder B |
| 7. Walnut Hills Elementary | Feeder A | Feeder A | Feeder B | Feeder A |
| 8. Waukee Elementary | Feeder A | Feeder A | Feeder A | Feeder A |
| 9. Woodland Hills Elementary | Feeder B | Feeder B | Feeder A | Feeder B |

Source: RSP & Associates - October 2018

NOTES:

Current Feeder A Building attend is Waukee MS, Prairieview MS
Current Feeder B building attend is Waukee South, Timberline MS